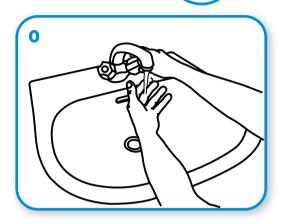
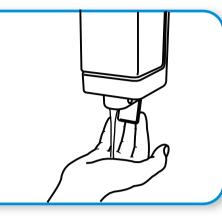
How to handwash?

WASH HANDS ONLY WHEN VISIBLY SOILED! OTHERWISE, USE HANDRUB!

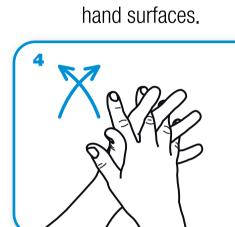




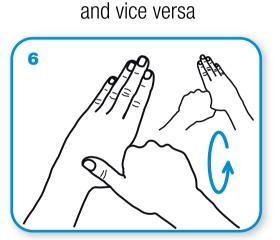
Wet hands with water



apply enough soap to cover all hand surfaces.



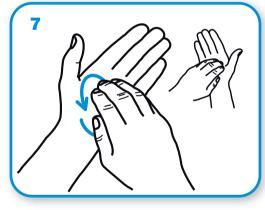
palm to palm with fingers interlaced



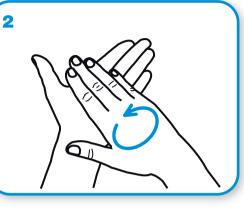
right palm over left dorsum

with interlaced fingers

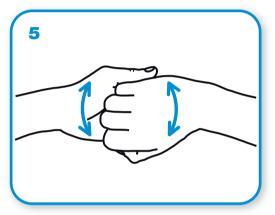
rotational rubbing of left thumb clasped in right palm and vice versa



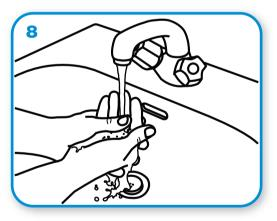
rotational rubbing, backwards and forwards with clasped fingers of right hand in left palm and vice versa.



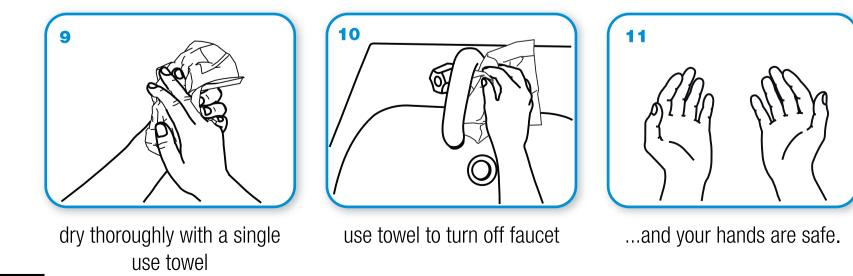
Rub hands palm to palm



backs of fingers to opposing palms with fingers interlocked



Rinse hands with water





WHO acknowledges the Hôpitaux Universitaires de Genève (HUG), in particular the members of the Infection Control Programme, for their active participation in developing this material.



October 2006, version 1.